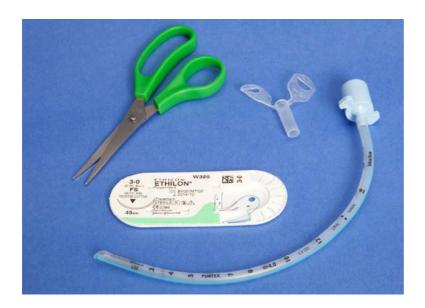
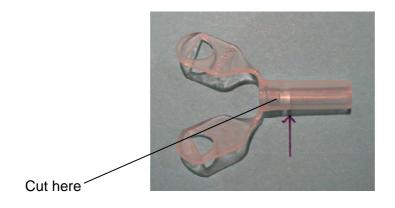

## Equipment required to make a nasopharyngeal airway



## Preparation of equipment



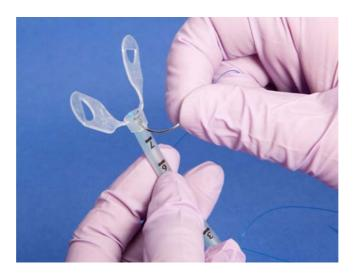


Cut tracheal tube holder

## Making a Nasopharyngeal Airway



1. Fit tracheal tube holder onto cut end of endotracheal tube



2. Sew tracheal tube holder into place on cut end of endotracheal tube



3. Sutures need to be placed circumferentially around the whole tracheal tube holder